KOMATSU

WA320-8



Wheel loader

Engine power 127 kW / 170 HP @ 2100 rpm

Operating weight 15095 - 16560 kg

Bucket capacity 2.6 - 2.8 m³



Engine power

127 kW / 170 HP @ 2100 rpm

Operating weight

15095 - 16560 kg

Bucket capacity
2.6 - 2.8 m³

Increased fuel efficiency and

environmental performance

Powerful and environmentally friendly

- EU Stage V engine
- Komatsu SmartLoader Logic
- · Highly efficient hydrostatic drive line
- · High efficiency buckets
- · Adjustable idle shutdown



Responsive hydrostatic drive line (HST)

- · Instant response for fast loading cycles
- · Easy control in confined areas
- Advanced traction control system for best traction and minimised tyre wear (K-TCS)
- Top speed selection for increased safety

First-class comfort

- New, air-suspended operator seat
- · Large multifunctional monitor
- · Low-noise design
- · Rear-view camera system
- Komatsu short lever steering (K-SLS) (option)

PZ-linkage

- Combines advantages of Z-bar linkage with parallel lift
- Fast pallet handling
- · Excellent break-out force and easy bucket fill
- High tilt forces give perfect control of heavy attachments
- Aggregate handling linkage (option)

Easy maintenance

- Wide core radiator with auto reverse fan
- Factory fitted automatic lubrication system
- Improved gull-wing type engine doors

Komtrax

- Komatsu Wireless Monitoring System
- 4G mobile communications
- · Integrated communication antenna
- Increased operational data and fuel savings



A maintenance program for Komatsu customers



Highly efficient hydrostatic drive line

The electronically controlled variable pump and 2-motor system allow highly efficient and powerful operation. At low speeds both motors are engaged to provide highest torque. Bucket filling and scooping are easy, as maximum rim pull is provided from zero travel speed. At high speeds, a clutch cuts off the low speed motor to eliminate drag and achieve excellent fuel efficiency.

Komatsu SmartLoader Logic

The WA320-8 provides Komatsu SmartLoader Logic, a fully automatic engine control system. Without interfering with normal operations, this technology acquires data from various sensors in the vehicle and delivers optimal engine torque for each work phase. It limits torque during less demanding operations and reduces fuel usage without decreasing production.

More fuel-saving technology

The WA320-8's Eco-gauge displays active recommendations on the cab's monitor to help you maximise those fuel savings. For added fuel economy, and to prevent wasted hydraulic flow when working or steering, the hydraulic system's new variable piston pump delivers the exact amount of oil required for all machine movements.

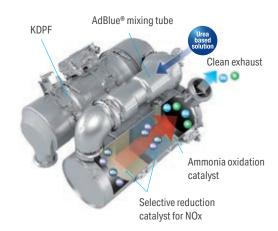
Powerful and environmentally friendly

Komatsu EU Stage V

The Komatsu EU Stage V engine is productive, dependable and efficient. With ultra-low emissions, it provides a lower environmental impact and a superior performance to help reduce operating costs and lets the operator work in complete peace of mind.

Heavy-duty aftertreatment

The aftertreatment system combines a Komatsu Diesel Particulate Filter (KDPF) and Selective Catalytic Reduction (SCR). The SCR injects the correct amount of AdBlue® into the system at the proper rate to break down NOx into water (H_2O) and non-toxic nitrogen gas (N_2). NOx emissions are reduced by 80% vs. EU Stage IIIB engines.



SCR KDPF KCCV Cooled EGR

High-Pressure Common Rail (HPCR)

To achieve complete fuel burn and lower exhaust emissions, the heavy-duty High-Pressure Common Rail fuel injection system is computer controlled to deliver a precise quantity of pressurised fuel into the redesigned engine combustion chamber by multiple injections.

Exhaust Gas Recirculation (EGR)

Cooled EGR is a technology well-proven in current Komatsu engines. The increased capacity of the EGR cooler now ensures very low NOx emissions and a better engine performance.

Komatsu Closed Crankcase Ventilation (KCCV)

Crankcase emissions (blow-by gas) are passed through a CCV filter. The oil mist trapped in the filter is returned back to the crankcase while the filtered gas is returned to the air intake.

Variable Geometry Turbo (VGT)

The VGT provides optimal airflow to the engine combustion chamber under all speed and load conditions. Exhaust gas is cleaner, fuel economy is improved while machine power and performance are maintained.

Multipurpose PZ-linkage

One machine for all applications

The PZ = "parallel Z-bar" has the added advantage of parallel lift for pallet moving and high tilt forces to handle large attachments. The PZ-linkage turns your WA320-8 into a true multipurpose machine ready to take on any job.

Parallel lift for fast pallet handling

With the parallel lift PZ-linkage, pallet moving becomes easy. The parallelism has been optimised for safe work over the entire lifting range. The excellent visibility of the front attachment allows an easy pick-up of pallets and precise work when loading onto trucks.

Controlled work with heavy attachments

With the PZ-linkage design, tilting forces reach an optimal level, especially at maximum boom height. This is essential for controlling large attachments such as high dump buckets or other oversized buckets. The WA320-8 is the ideal choice when working with heavy attachments.

Best in class dumping height

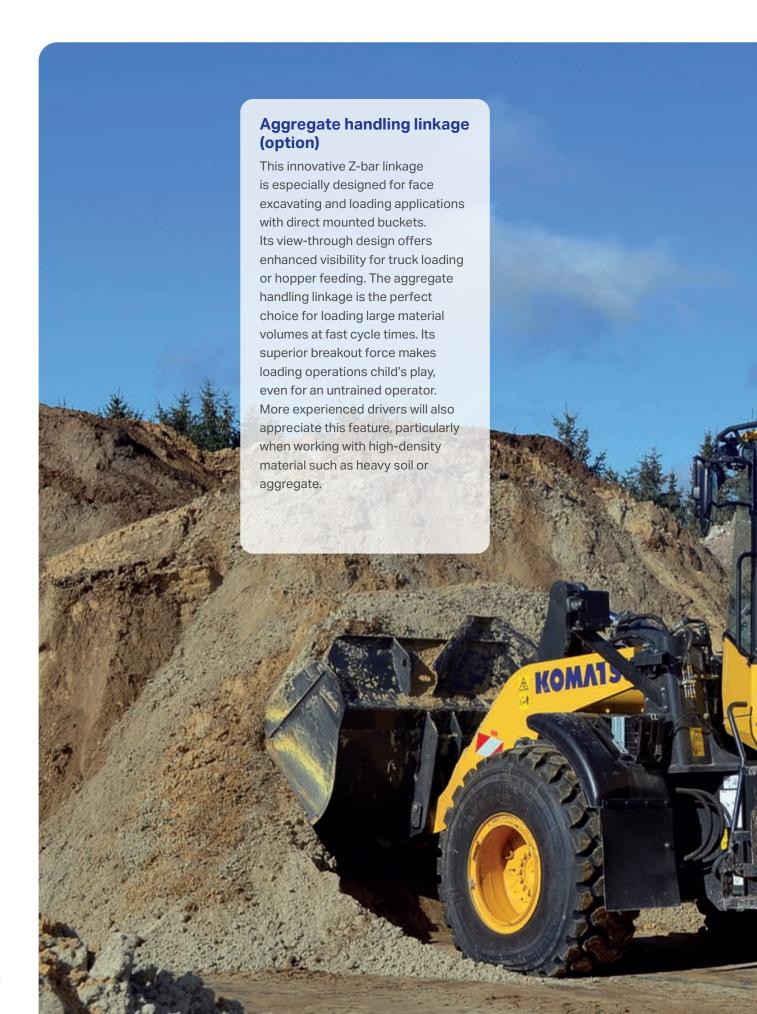
The long lifting frame allows the best in class dumping height of 2.84 m with a straight tipping load of 11.5 tonnes (with 2.9 m³ earthmoving bucket, measured to the cutting edge). With this working range, loading high feeders or trucks becomes easy and fast.

Easy bucket fill

The superior break-out force of the WA320-8 turns loading into a child's play, even for an untrained operator. More experienced workers will also appreciate this feature, particularly when working with high density material such as heavy soil or aggregate.









Responsive hydrostatic drive line (HST)

Instant response for fast loading cycles

The Komatsu HST drive line features exceptional responsiveness that results in quick acceleration and fast forward/reverse changes. The drive line reacts to the operator's command without any time lag and instantly provides torque at the wheels. This allows for fast loading cycles and higher productivity.

Advanced traction control system (K-TCS)

The Komatsu Traction Control System (K-TCS) controls the HST pump, motor and engine to optimise traction automatically depending on work conditions. The provided rim pull can be set to 6 different levels to prevent spinning wheels on any ground conditions, even when operating on snow (S-mode). Constant traction increases productivity and reduces tyre wear and cost.

Easy control in confined areas

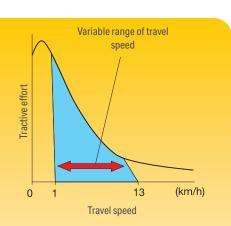
The self braking effect of the HST drive line slows down the machine when the accelerator pedal is released. Uncontrolled rolling is prevented, and safety is greatly improved, especially when working in confined spaces or inside industrial buildings. In addition, brake wear is practically eliminated.

Top speed selection for increased safety

The variable shift control allows setting the top speed for improved safety and precision. The top speed can be adjusted to the working conditions: max speed for fast travelling between jobsites, reduced speed to increase the safety when working on jobsites with high traffic or for working in confined spaces. In position 1, the speed can be continuously adjusted between 1 and 13 km/h with the fine control. This allows constant low driving speeds that are perfectly adjusted to applications such as lawn mowing or milling jobs.



Variable shift control dial with new creeping speed range (left) and variable traction control system switch (right)





First-class comfort

New, fully air-suspended operator seat

The wide spacious cab features a new, fully air-suspended operator seat with a high back, fully adjustable, standard heated seat for improved comfort. A seat ventilation is optionally available to maximise comfort.

PPC multi-function lever

The PPC multi-function lever with electronic control for 3rd spool (EPC) is standard. It includes a forward-neutral-reverse switch for quick and easy travel. Third spool attachments can be set to continuous or proportional control via the monitor panel, to let the operator control the boom, bucket and attachment with a single lever.

Improved operator convenience

With increased in-cab storage space, an auxiliary input (MP3 jack) and 12 V and 24 V power supply, the cab offers maximum convenience. The automatic air conditioner allows the operator to easily and precisely set the cab's atmosphere.

Rear view camera

A standard fitment camera gives an exceptionally clear view of the rear work zone on the wide-screen colour monitor panel. The low profile camera is adjustable and integrated into the engine hood's shape.

Komatsu short lever steering (K-SLS) (option)

The new finger-type joystick steering allows more accurate steering by the operator who can now sit relaxed in the new airsuspended and fully adjustable seat to control the machine with no big effort needed for frequent steering. Less fatigue and work in a perfectly adapted operating position will improve concentration and the quality and efficiency of the work.



Auxiliary input (MP3 jack)



Hot and cool box




Komatsu short lever steering (K-SLS) (option)



PPC multi-function lever







Lower operating costs

Komatsu ICT contributes to the reduction of operating costs by assisting to comfortably and efficiently manage operations. It raises the level of customer satisfaction and the competitive edge of our products.

Large TFT colour monitor

A large user-friendly colour monitor enables safe, accurate and smooth work. Multilingual and with all essential information available at a glance, it features simple and easy-to-operate switches and multifunction keys that provide fingertip access to a wide range of functions and operating information.

Eco guidance

The monitor panel displays instant guidance messages to help promote energy saving, and the Eco-gauge indicates the actual fuel consumption: keep the Eco-gauge in the green zone for better fuel efficiency. To further improve savings, logs can be consulted for operations, Eco guidance and fuel consumption. The information is available in Komtrax and can be used for operator trainings and jobsite optimisation.



Information at a glance: basic dashboard LCD monitor



A multifunction monitor displays and controls a wealth of operational and maintenance information



Eco guidance supports energy saving in real time (e.g. avoid long time engine idling)

Information & communication technology



KOMTRAX

The way to higher productivity

Komtrax uses the latest wireless monitoring technology. Compatible on PC, smartphone or tablet, it delivers insightful and cost saving information about your fleet and equipment, and offers a wealth of information to facilitate peak machine performance. By creating a tightly integrated web of support it allows proactive and preventive maintenance and helps to efficiently run a business.

Knowledge

You get quick answers to basic and critical questions about your machines – what they're doing, when they did it, where they're located, how they can be used more efficiently and when they need to be serviced. Performance data is relayed by wireless communication technology (satellite, GPRS or 4G depending on model) from the machine to a computer and to the local Komatsu distributor – who's readily available for expert analysis and feedback.

Convenience

Komtrax enables convenient fleet management on the web, wherever you are. Data is analysed and packaged specifically for effortless and intuitive viewing in maps, lists, graphs and charts. You can foresee eventual maintenance issues and required spare parts, and troubleshoot a problem before Komatsu technicians arrive on site.

Power

The detailed information that Komtrax puts at your fingertips 24 hours a day, 7 days a week gives the power to make better daily and long-term strategic decisions – at no extra cost. Problems can be anticipated, maintenance schedules customised, downtime minimised and machines kept where they belong: working on the jobsite.



Easy maintenance



Easy access to service points

For easy and safe opening the gull-wing doors are supported by gas springs. The large doors give a convenient access from ground level to all daily service points. With long service intervals and filters collected in a centralised arrangement, machine downtime is reduced to a minimum.

Komatsu Care

Komatsu Care is a maintenance program that comes as standard with your new Komatsu machine. It covers factory-scheduled maintenance, performed with Komatsu Genuine parts by Komatsu-trained technicians. Depending on your machine's engine, it also offers extended coverage of the Komatsu Diesel Particulate Filter (KDPF) and of the Selective Catalytic Reduction (SCR). Please contact your local Komatsu distributor for terms and conditions.



Wide core radiator with auto reverse fan

A wide core radiator prevents clogging even when working in a dusty environment. To minimise manual cleaning, a reversible fan blows dust out, automatically or on demand. The "automatic reverse" function allows to set the cleaning length and the time between cleaning to adjust perfectly to the working conditions.

Equipment Management and Monitoring System (EMMS)

The large high resolution monitor panel displays various machine information and allows for multiple settings. The "Operation Records" menu shows records of the average fuel consumption, idling hours, and other features. Abnormality codes are clearly displayed and stored to alert you and simplify troubleshooting. The monitor also provides for advanced monitoring of the system parameters through the Service Mode to aid in troubleshooting and reduce downtime.




AdBlue® tank

The AdBlue® tank is located on the right hand side of the machine behind a ladder for easy access.

Diesel particulate filter regeneration

No interruption or extension of daily work is required to regenerate the diesel particle filter system. Due to its superior Komatsu technology, KDPF regeneration takes place automatically, at any time.







Basic maintenance screen



Aftertreatment device regeneration screen for the KDPF



Tailored solutions



Working gear division

Komatsu wheel loaders combined with a wide range of genuine Komatsu attachments provide the perfect solution for any industry sector. For special applications our "Working Gear" division offers purpose-built machines and attachments. The tailor made solutions allow high performance and outstanding reliability even under toughest conditions.

Waste & Recycling

Renowned for high quality standards and reliability, Komatsu meets the huge demand placed on machines by the waste management industry with a wide range of options and modifications available ex factory for our base machines. This provides the flexibility to adapt the Komatsu wheel loader range to the specific requirements of different waste handling applications and jobsite conditions. Whether you choose the full waste specification or individual components, you're guaranteed increased machine performance, availability and efficiency.

Salt & Chemical

A corrosive environment is one of the toughest challenges for any machine. Upgraded with a special coating on the metal parts and with various optional modifications to fit the application at hand, Komatsu "Salt & Chemical" configured wheel loaders hold up even under the most aggressive conditions. Reduced downtime, less maintenance and repair costs and a long lifetime: Komatsu machines perform as well and last as long as in a non-corrosive environment.

Designed and built by Komatsu

The engine, hydraulics, power train, front and rear axles are original Komatsu components. All these components are subject to the highest quality standards right down to the smallest screw. All components are fully co-ordinated with one another, thus offering the maximum efficiency and reliability.

Heavy-duty axles

The heavy-duty axles allow exceptional service life even under the toughest working conditions. As standard, the WA320-8 is equipped with torque proportional differentials for work on good ground conditions such as on concrete yards or roads. The optional limited slip differentials are most suitable for soft and slippery ground like sand or wet soil.

HST drive line with overrun protection

The hydrostatic drive line is equipped with an overrun protection that electronically limits the top speed when driving downhill and thus ensures the long service life of the power train and the drive line system.

Wet multi-disc service brake

The multi-disc service brake is encapsulated and runs in an oil bath. The brake stays clean and operates at low temperature for increased service intervals and a long lifetime.





Robust torsion-resistant main frame



Wet multi-disc service brake

Buckets and attachments



High efficiency bucket range

The Komatsu high efficiency buckets enable easier bucket fill and significantly higher fill factors, contributing to more efficiency and less fuel consumption. They feature a longer bottom for more bucket content, a wider opening for an easier fill and a new rear shape that enables material to flow easily into the bucket. Their rounded sides give them a higher fill factor, and an integrated spill guard protects the bucket linkage.

High efficiency flat bottom buckets

The flat bottom bucket is used for soft grounds applications that require occasional grading passes, easily performed with the bucket's rear edge. This one-piece bottom bucket type is also suitable for earthmoving applications and for loading adhesive material.

High efficiency raised bottom buckets

The raised bottom bucket is suitable for hard surfaces applications with a high digging ratio. It excels with its outstanding penetration and break-out performance, together with good material retention. The combination of a rounded back side and convex side walls results in high bucket fill factors and minimal spillage during material transport.



Specifications

WA320-8E0

Engine

| Liigiiic | |
|--------------------------------|--|
| Model | Komatsu SAA6D107E-3 |
| Туре | Common rail direct injection, water-cooled, emissionised, turbocharged, after-cooled diesel |
| Engine power | |
| at rated engine speed | 2100 rpm |
| ISO 14396 | 127 kW / 170 HP |
| ISO 9249 (net engine power) | 123 kW / 165 HP |
| No. of cylinders | 6 |
| Bore × stroke | 107 × 124 mm |
| Displacement | 6.691 |
| Battery | 2 × 110 Ah |
| Alternator | 90 A |
| Air-filter type | Dry-air filter with automatic dust emission and preliminary purification including a dust display |
| Fuel | Diesel fuel, conforming to EN590 Class 2/ Grade D. Paraffinic fuel capability (HVO, GTL, BTL), conforming to EN 15940:2016 |
| | |

Transmission

| Drive system | Electronically controlled hydrostatic transmission, switchable in all directions under full power. Fixed ratio gearbox. Variable speed limiter. | |
|--------------------------------------|--|--|
| Hydrostatic pump | 1 variable piston pump | |
| Hydrostatic motor | 2 variable piston motors | |
| Speed ranges (forwards/backwards) | 4/4 | |

Max. travel speeds (forwards/backwards) (tyres 20.5 R25)

| 1. speed range | 1-13 km/h |
|----------------|-----------|
| 2. speed range | 13 km/h |
| 3. speed range | 19 km/h |
| 4. speed range | 38 km/h |

Chassis and tyres

| System | 4-wheel drive |
|----------------|--|
| Front axle | Komatsu HD axle, semi-floating, fixed type, TPD-differential, (LSD-differential optional) |
| Rear axle | Komatsu HD axle, semi-floating, centre-pin support, 24° swing angle, TPD-differential, (LSD-differential optional) |
| Reduction gear | Spiral bevel gear |
| Differential | Straight bevel gear pair |
| Final drive | Planetary gear in oil bath |
| Tyres | 20.5 R25 (standard) |

Brakes

| Operating brakes | Completely hydraulic dual-circuit system, running in oil bath, multi-disc brakes on all wheels, service-free |
|------------------|--|
| Parking brake | Operated electronically, running in oil bath, multi-disc brake, service-free |
| Emergency brake | Uses the parking brake |

Hydraulic system

| Туре | Komatsu CLSS (Closed Centre Load Sensing System) |
|---|---|
| Hydraulic pump | Variable piston pump |
| Working pressure (max.) | 310 kg/cm ² |
| Max. pump flow | 180 l/min |
| No. of boom/bucket cylinders | 2/1 |
| Bore diameter × stroke | |
| Boom cylinder | 120 × 729 mm |
| Bucket cylinder | 150 × 558 mm |
| Hydraulic control lever | Servo-controlled, single lever |
| Hydraulic cycle with rated load bucket fillir | ng |
| Raise time | 6.3 s |
| Lowering time (empty) | 3.5 s |
| Dumping time | 1.9 s |
| | |

Steering system

| System | Articulated frame steering |
|-------------------------------|-------------------------------------|
| Туре | Completely hydraulic power steering |
| Steering angle to either side | 40° |
| Steering pump | Piston pump |
| Working pressure | 210 kg/cm ² |
| Pumping capacity | 180 I/min |
| No. of steering cylinders | 2 |
| Bore diameter × stroke | 75 × 453 mm |
| | |

Cabin

Two-door SpaceCab™ in conformity with ISO 3471 with ROPS (Roll Over Protective Structure) in conformity with SAE J1040c and FOPS (Falling Object Protective Structure) in conformity with ISO 3449. The air-conditioned pressurised cabin is mounted upon hydrobearings and is noise dampened.

Service refill capacities

| Cooling system | 35.11 |
|------------------|-------|
| Fuel tank | 2451 |
| Engine oil | 231 |
| Hydraulic system | 921 |
| Axle front | 271 |
| Axle rear | 25.51 |
| Transfer | 5.81 |
| AdBlue® tank | 141 |
| | |

Environment

| Engine emissions | Fully complies with EU Stage V exhaust emission regulations |
|--------------------------------------|--|
| Noise levels | |
| LwA external | 105 dB(A) (2000/14/EC Stage II) |
| LpA operator ear | 68 dB(A) (ISO 6396 dynamic test) |
| Vibration levels (EN 12096:1997) | |
| Hand/arm | \leq 2.5 m/s ² (uncertainty K = 0.43 m/s ²) |
| Body | \leq 0.5 m/s ² (uncertainty K = 1.46 m/s ²) |
| Contains fluoringted grouph augo gos | UEC 124° (CMD 1420) |

Contains fluorinated greenhouse gas HFC-134a (GWP 1430). Quantity of gas 1.0 kg, ${\rm CO_2}$ equivalent 1.43 t.



Typical material density – loose (in kg/m³)

| 1960 |
|------|
| 1420 |
| 1510 |
| 1600 |
| 1810 |
| 1600 |
| 1660 |
| 1540 |
| 1540 |
| |

| Gravel, unscreened | 1930 |
|------------------------|------|
| Gravel, dry | 1510 |
| Gravel, dry, 6 - 50 mm | 1690 |
| Gravel, wet, 6 - 50 mm | 2020 |
| Sand, dry, loose | 1420 |
| Sand, damp | 1690 |
| Sand, wet | 1840 |
| Sand and clay, loose | 1600 |
| Sand and gravel, dry | 1720 |

| Sandstone | 1510 |
|----------------------|------|
| Slate | 1250 |
| Slag, broken | 1750 |
| Stone, crushed | 1600 |
| Clay, natural | 1660 |
| Clay, dry | 1480 |
| Clay, wet | 1660 |
| Clay and gravel, dry | 1420 |
| Clay and gravel, wet | 1540 |

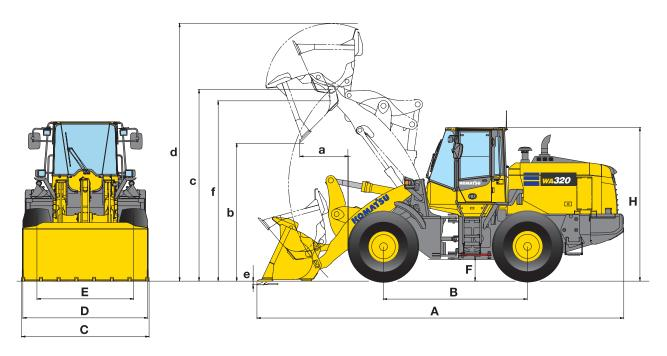
Dimensions and performance figures

Measurements and working specifications

| | Bucket type | | Bucket with flat bottom | | | | |
|---|--|------|-------------------------|--------|----------|--------|--|
| | | | w. teeth | w. BOC | w. teeth | w. BOC | |
| | Bucket mount (direct/quick-coupler) | | direct | direct | QC | QC | |
| | Bucket capacity (heaped, ISO 7546) | m³ | 2.7 | 2.8 | 2.7 | 2.8 | |
| | Sales code | | C46 | C47 | C76 | C77 | |
| | Material density | t/m³ | 1.75 | 1.65 | 1.65 | 1.60 | |
| | Bucket weight | kg | 1381 | 1476 | 1269 | 1364 | |
| | Static tipping load, straight | kg | 11744 | 11537 | 11007 | 10796 | |
| | Static tipping load, articulated | kg | 9850 | 9832 | 9348 | 9144 | |
| | Break-out force hydraulic | kN | 167 | 157 | 146 | 138 | |
| | Lifting capability hydr. at ground level | kN | 144 | 142 | 143 | 142 | |
| | Operating weight | kg | 15831 | 15926 | 16177 | 16272 | |
| | Turning radius at corner of tyres | mm | 5705 | 5705 | 5705 | 5705 | |
| | Turning radius at bucket edge | mm | 6371 | 6330 | 6406 | 6356 | |
| а | Reach at 45° | mm | 1148 | 1023 | 1305 | 1181 | |
| b | Dumping height at 45° | mm | 2684 | 2793 | 2604 | 2710 | |
| С | Hinge pin height | mm | 4010 | 4010 | 4010 | 4010 | |
| d | Height top edge of bucket | mm | 5438 | 5438 | 5594 | 5594 | |
| е | Digging depth | mm | 180 | 210 | 125 | 155 | |
| f | Max. loading height at 45° | mm | 3623 | 3623 | 3665 | 3665 | |
| Α | Overall length, bucket grounded | mm | 7998 | 7833 | 8101 | 7962 | |
| В | Wheel base | mm | 3030 | 3030 | 3030 | 3030 | |
| С | Bucket width | mm | 2740 | 2750 | 2740 | 2750 | |
| D | Width over tyres | mm | 2580 | 2580 | 2580 | 2580 | |
| Е | Track width | mm | 2050 | 2050 | 2050 | 2050 | |
| F | Ground clearance | mm | 430 | 430 | 430 | 430 | |
| Н | Overall height | mm | 3205 | 3205 | 3205 | 3205 | |
| | | | | | | | |

All measurements with tyres 20.5 R25 Standard with add. side counterweights A15, high lift with add. side counterweights A25

BOC: bolt-on cutting edge

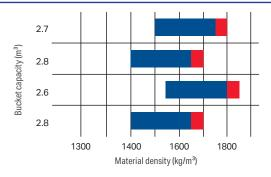


PZ-linkage

| | Bucket with 1 | raised bottom | | Change in data caused by: | | | | | |
|----------|---------------|---------------|--------|---------------------------|-------------------------|----------------|---------|---------|---------|
| w. teeth | w. BOC | w. teeth | w. BOC | High Lift | with | w/o side | Tyres | Tyres | Tyres |
| direct | direct | QC | QC | equipment | additional side | counterweights | 20.5R25 | 20.5R25 | 23.5R25 |
| 2.6 | 2.8 | 2.6 | 2.8 | _ | counterweights (A25) | (A15) | VUT L2 | VSDL L5 | XHA L3 |
| C14 | C15 | C84 | C85 | | | | | | |
| 1.80 | 1.65 | 1.70 | 1.65 | -0.35 | +0.04 | -0.07 | -0.02 | +0.06 | +0.03 |
| 1252 | 1347 | 1120 | 1215 | | | | | | |
| 11711 | 11503 | 11174 | 10973 | -2350 | +300 | -445 | -130 | +430 | +222 |
| 10010 | 9813 | 9508 | 9319 | -2100 | +250 | -377 | -115 | +380 | +195 |
| 167 | 157 | 146 | 138 | -6 | | | | | |
| 145 | 143,6 | 145 | 144 | -41 | | | | | |
| 15702 | 15797 | 16028 | 16123 | +295 | +172 | -250 | -200 | +660 | +340 |
| 5705 | 5705 | 5705 | 5705 | | | | | | |
| 6371 | 6330 | 6406 | 6356 | +250 | | | | | |
| 1148 | 1023 | 1305 | 1181 | +90 | | | | -25 | -60 |
| 2684 | 2793 | 2604 | 2710 | +545 | | | -40 | +25 | +60 |
| 4010 | 4010 | 4010 | 4010 | +540 | | | | | |
| 5438 | 5438 | 5594 | 5594 | +540 | | | | | |
| 180 | 210 | 125 | 155 | +110 | | | | | |
| 3623 | 3623 | 3665 | 3665 | +545 | | | | | |
| 7998 | 7833 | 8101 | 7962 | +571 | | | | | |
| 3030 | 3030 | 3030 | 3030 | | | | | | |
| 2740 | 2750 | 2740 | 2750 | | | | | | |
| 2580 | 2580 | 2580 | 2580 | | | | | | +75 |
| 2050 | 2050 | 2050 | 2050 | | | | | | |
| 430 | 430 | 430 | 430 | | | | | | |
| 3205 | 3205 | 3205 | 3205 | | | | -40 | +25 | +60 |
| | | | | | | | | | |

Bucket selection guide (direct)





Bucket with flat bottom with teeth (C46)

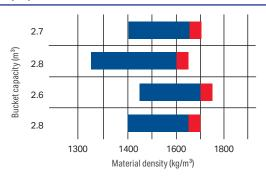
Bucket with flat bottom with BOC (C47)

Bucket with raised bottom with teeth (C14)

Bucket with raised bottom with BOC (C15)

Bucket selection guide (QC)





Bucket with flat bottom with teeth (C76)

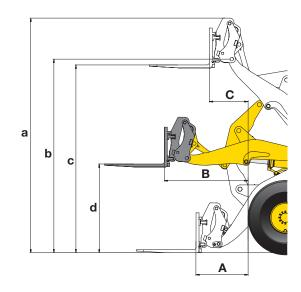
Bucket with flat bottom with BOC (C77)

Bucket with raised bottom with teeth (C84)

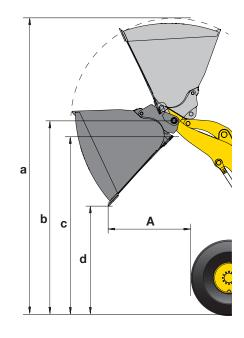
Bucket with raised bottom with BOC (C85)

Dimensions and performance figures

| Fo | ork tines | | High Lift | |
|----|---|----|-----------|-------|
| | Sales code | | C57 | C57 |
| | Fork tine length | mm | 1200 | 1200 |
| Α | Max. reach at ground level | mm | 1080 | 1670 |
| В | Max. reach | mm | 1725 | 2200 |
| С | Max. reach at max stacking height | mm | 830 | 915 |
| а | Max. height fork-carrier | mm | 4765 | 5300 |
| b | Hinge pin height | mm | 4010 | 4550 |
| С | Max. stacking height | mm | 3820 | 4360 |
| d | Height of forks at max. reach | mm | 1810 | 1810 |
| | Max. tipping load, straight | kg | 8820 | 7710 |
| | Max. tipping load, articulated | kg | 7570 | 6565 |
| | Max. payload as per EN 474-3, 80% | kg | 6000 | 5250 |
| | Max. payload as per EN 474-3, 60% | kg | 4550 | 3940 |
| | Weight in working order with fork tines | kg | 15150 | 15690 |



| Li | ght material bucket | | | High Lift |
|----|---|------|---------|-----------|
| | Sales code | | Q364 | Q854 |
| | Bucket capacity (heaped, ISO 7546) | m³ | 4.0 | 4.0 |
| | Tube style spill guard | | without | with |
| | Bucket mount (direct/quick-coupler) | | QC | QC |
| | Material density | t/m³ | 1.0 | 0.8 |
| | Bucket width | mm | 2990 | 2990 |
| | Bucket weight | kg | 1560 | 1560 |
| Α | Reach at 45° | mm | 1400 | 1485 |
| а | Height top edge of bucket | mm | 5555 | 6085 |
| b | Hinge pin height | mm | 4010 | 4550 |
| С | Max. loading height at 45° | mm | 3630 | 4160 |
| d | Dump height at 45° | mm | 2505 | 3045 |
| | Static tipping load, 40° articulated (L3 tyres) | kg | 8815 | 7010 |
| | Static tipping load, 40° articulated (L5 tyres) | kg | 9185 | 7320 |
| | Operating weight (L3 tyres) | kg | 16490 | 16665 |
| | Operating weight (L5 tyres) | kg | 17145 | 17320 |
| | | | | |



Typical material density – loose (in kg/m³)

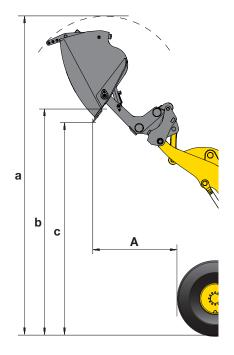
| Basalt | 1960 |
|-----------------------|------|
| Bauxite, kaolin | 1420 |
| Earth, dry, ex store | 1510 |
| Earth, wet, excavated | 1600 |
| Gypsum, broken | 1810 |
| Gypsum, crushed | 1600 |
| Granite, broken | 1660 |
| Limestone, broken | 1540 |
| Limestone, crushed | 1540 |
| | |

| Gravel, unscreened | 1930 |
|------------------------|------|
| Gravel, dry | 1510 |
| Gravel, dry, 6 - 50 mm | 1690 |
| Gravel, wet, 6 - 50 mm | 2020 |
| Sand, dry, loose | 1420 |
| Sand, damp | 1690 |
| Sand, wet | 1840 |
| Sand and clay, loose | 1600 |
| Sand and gravel, dry | 1720 |
| | |

| Sandstone | 1510 |
|----------------------|------|
| Slate | 1250 |
| Slag, broken | 1750 |
| Stone, crushed | 1600 |
| Clay, natural | 1660 |
| Clay, dry | 1480 |
| Clay, wet | 1660 |
| Clay and gravel, dry | 1420 |
| Clay and gravel, wet | 1540 |

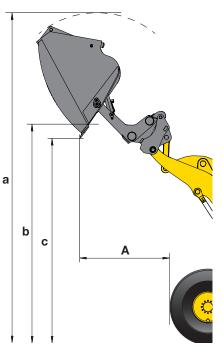
PZ-linkage

| Hi | gh-dump bucket (waste handling) | | | | High | ı Lift |
|----|---|------|--------|-------|--------|--------|
| | Sales code | | Q863 | Q864 | Q865 | Q866 |
| | Bucket capacity (heaped, ISO 7546) | m³ | 4.8 | 4.8 | 3.5 | 3.5 |
| | Tube style spill guard | | with | with | with | with |
| | Bucket mount (direct/quick-coupler) | | direct | QC | direct | QC |
| | Material density | t/m³ | 0.8 | 0.8 | 0.8 | 0.8 |
| | Bucket width | mm | 2740 | 2740 | 2740 | 2740 |
| | Bucket weight | kg | 2400 | 2270 | 2120 | 1980 |
| Α | Reach at 45° | mm | 1750 | 1820 | 2130 | 2140 |
| а | Height top edge of bucket | mm | 6385 | 6760 | 6660 | 6735 |
| b | Max. loading height at 45° | mm | 4350 | 4615 | 4995 | 5005 |
| С | Dump height at 45° | mm | 4110 | 4380 | 4840 | 4780 |
| | Static tipping load, 40° articulated (L3 tyres) | kg | 8375 | 8055 | 7400 | 6765 |
| | Static tipping load, 40° articulated (L5 tyres) | kg | 8740 | 8740 | 7725 | 7075 |
| | Operating weight (L3 tyres) | kg | 16810 | 17200 | 16825 | 17085 |
| | Operating weight (L5 tyres) | kg | 17460 | 17855 | 17475 | 17740 |



| ŀ | ligh-dump bucket (bulk materials) | | |
|---|------------------------------------|---|------|
| | Sales code | | Q413 |
| | Dualist consoits (booked ICO 7546) | 3 | 2.5 |

| | Sales code | | Q413 | Q414 | Q461 | Q462 | |
|---|---|------|---------|---------|---------|---------|--|
| | Bucket capacity (heaped, ISO 7546) | m³ | 3.5 | 3.5 | 4.8 | 4.8 | |
| | Tube style spill guard | | without | without | without | without | |
| | Bucket mount (direct/quick-coupler) | | direct | QC | direct | QC | |
| | Material density | t/m³ | 1.1 | 1.1 | 0.6 | 0.6 | |
| | Bucket width | mm | 2740 | 2740 | 2740 | 2740 | |
| | Bucket weight | kg | 2120 | 1980 | 2400 | 2270 | |
| Α | Reach at 45° | mm | 1590 | 1598 | 1835 | 1905 | |
| а | Height top edge of bucket | mm | 6120 | 6195 | 6925 | 7300 | |
| b | Max. loading height at 45° | mm | 4455 | 4465 | 4890 | 5155 | |
| С | Dump height at 45° | mm | 4300 | 4240 | 4650 | 4920 | |
| | Static tipping load, 40° articulated (L3 tyres) | kg | 8670 | 8135 | 7235 | 6680 | |
| | Static tipping load, 40° articulated (L5 tyres) | kg | 9035 | 8495 | 7565 | 7000 | |
| | Operating weight (L3 tyres) | kg | 16530 | 16910 | 17105 | 17375 | |
| | Operating weight (L5 tyres) | kg | 17180 | 17565 | 17625 | 18030 | |
| | | | | | | | |



Typical material density (in ton/m³) for light material and high-dump buckets

| Waste glass, fine | 1.4 |
|----------------------|-----|
| Waste glass, coarse | 1.0 |
| Compost, dry | 0.8 |
| Compost, wet | 1.0 |
| Wood chips, saw dust | 0.5 |

| Waste paper, loose | 0.6 |
|-----------------------------|-----|
| Waste paper, processed | 1.0 |
| Hard coal, high density | 1.2 |
| Hard coal, low density | 0.9 |
| Domestic waste, loose & dry | 0.8 |

High Lift

Dimensions and performance figures

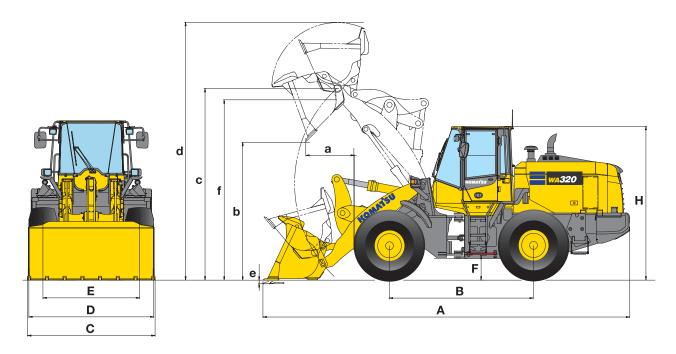
Measurements and working specifications

| | Bucket type | | Bucket with flat bottom | | | | |
|---|--|----------------|-------------------------|--------|----------|--------|--|
| | | | w. teeth | w. BOC | w. teeth | w. BOC | |
| | Bucket mount (direct/quick-coupler) | | direct | direct | QC | QC | |
| | Bucket capacity (heaped, ISO 7546) | m ³ | 2.7 | 2.8 | 2.7 | 2.8 | |
| | Sales code | | C46Z | C47Z | C76 | C77 | |
| | Material density | t/m³ | 1.85 | 1.80 | 1.80 | 1.70 | |
| | Bucket weight | kg | 1400 | 1495 | 1270 | 1365 | |
| | Static tipping load, straight | kg | 12385 | 12190 | 11885 | 11680 | |
| | Static tipping load, articulated | kg | 10600 | 10415 | 10135 | 9940 | |
| | Break-out force hydraulic | kN | 144 | 135 | 126 | 119 | |
| | Lifting capability hydr. at ground level | kN | 129 | 129 | 128 | 128 | |
| | Operating weight | kg | 15200 | 15300 | 15485 | 15580 | |
| | Turning radius at corner of tyres | mm | 5705 | 5705 | 5705 | 5705 | |
| | Turning radius at bucket edge | mm | 6320 | 6295 | 6360 | 6330 | |
| а | Reach at 45° | mm | 1195 | 1070 | 1355 | 1225 | |
| b | Dumping height at 45° | mm | 2600 | 2700 | 2520 | 2620 | |
| С | Hinge pin height | mm | 3910 | 3910 | 3910 | 3910 | |
| d | Height top edge of bucket | mm | 5340 | 5340 | 5495 | 5495 | |
| е | Digging depth | mm | 180 | 210 | 125 | 155 | |
| f | Max. loading height at 45° | mm | 3525 | 3525 | 3565 | 3565 | |
| Α | Overall length, bucket grounded | mm | 7980 | 7785 | 8115 | 7954 | |
| В | Wheel base | mm | 3030 | 3030 | 3030 | 3030 | |
| С | Bucket width | mm | 2740 | 2750 | 2740 | 2750 | |
| D | Width over tyres | mm | 2580 | 2580 | 2580 | 2580 | |
| Е | Track width | mm | 2050 | 2050 | 2050 | 2050 | |
| F | Ground clearance | mm | 430 | 430 | 430 | 430 | |
| Н | Overall height | mm | 3205 | 3205 | 3205 | 3205 | |
| | | | | | | | |

All measurements with tyres 20.5 R25 $\,$

 $Standard\ with\ add.\ side\ counterweights\ A15, high\ lift\ with\ add.\ side\ counterweights\ A25$

BOC: bolt-on cutting edge

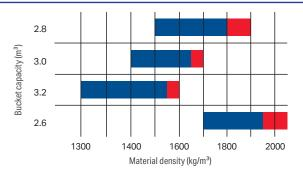


Aggregate handling linkage

| | | Buck | et with raised bo | ottom | | | | Change in da | ta caused by: |
|----------|--------|----------|-------------------|----------|--------|----------|--------|----------------------|-------------------|
| w. teeth | w. BOC | w. teeth | w. BOC | w. teeth | w. BOC | w. teeth | w. BOC | Tyres | Tyres |
| direct | direct | QC | QC | direct | direct | QC | QC | 20.5R25 - VSDL L5 | 23.5R25 XHA L3 |
| 3.0 | 3.2 | 3.0 | 3.2 | 2.6 | 2.8 | 2.6 | 2.8 | VSDL LS | AHA L3 |
| C32Z | C33Z | C62 | C63 | C14Z | C15Z | C84 | C85 | | |
| 1.65 | 1.55 | 1.60 | 1.50 | 1.95 | 1.80 | 1.85 | 1.75 | +0.06 | +0.03 |
| 1395 | 1490 | 1245 | 1340 | 1295 | 1388 | 1120 | 1215 | | |
| 12225 | 12010 | 11760 | 11555 | 12505 | 12310 | 12060 | 11920 | +430 | +222 |
| 10465 | 10260 | 10035 | 9840 | 10725 | 10540 | 10310 | 10170 | +380 | +195 |
| 126 | 118 | 112 | 106 | 144 | 135 | 126 | 119 | | |
| 129 | 129 | 128 | 128 | 129 | 129 | 128 | 128 | | |
| 15200 | 15300 | 15465 | 15560 | 15095 | 15190 | 15335 | 15430 | +660 | +340 |
| 5705 | 5705 | 5705 | 5705 | 5705 | 5705 | 5705 | 5705 | | |
| 6375 | 6345 | 6415 | 6385 | 6320 | 6295 | 6360 | 6330 | | |
| 1315 | 1190 | 1475 | 1350 | 1195 | 1070 | 1355 | 1225 | -25 | -60 |
| 2480 | 2580 | 2400 | 2500 | 2600 | 2700 | 2520 | 2620 | +25 | +60 |
| 3910 | 3910 | 3910 | 3910 | 3910 | 3910 | 3910 | 3910 | | |
| 5380 | 5380 | 5535 | 5535 | 5340 | 5340 | 5495 | 5495 | | |
| 180 | 210 | 125 | 155 | 180 | 210 | 125 | 155 | | |
| 3525 | 3525 | 3565 | 3565 | 3525 | 3525 | 3565 | 3565 | | |
| 8155 | 7950 | 8285 | 8125 | 7980 | 7785 | 8115 | 7955 | | |
| 3030 | 3030 | 3030 | 3030 | 3030 | 3030 | 3030 | 3030 | | |
| 2740 | 2750 | 2740 | 2750 | 2740 | 2750 | 2740 | 2750 | | |
| 2580 | 2580 | 2580 | 2580 | 2580 | 2580 | 2580 | 2580 | | +75 |
| 2050 | 2050 | 2050 | 2050 | 2050 | 2050 | 2050 | 2050 | | |
| 430 | 430 | 430 | 430 | 430 | 430 | 430 | 430 | | |
| 3205 | 3205 | 3205 | 3205 | 3205 | 3205 | 3205 | 3205 | +25 | +60 |
| | | | | | | | | | |

Bucket selection guide (direct)





Bucket with flat bottom with BOC (C47Z)

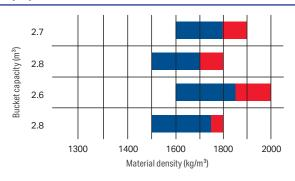
Bucket with raised bottom with teeth (C32Z)

Bucket with raised bottom with BOC (C33Z)

Bucket with raised bottom with teeth (C14Z)

Bucket selection guide (QC)





Bucket with flat bottom with teeth (C76)

Bucket with flat bottom with BOC (C77)

Bucket with raised bottom with teeth (C84)

Bucket with raised bottom with BOC (C85)

Standard and optional equipment

Engine

| Komatsu SAA6D107E-3 turbocharged common rail direct injection diesel engine | • |
|---|---|
| EU Stage V compliant | • |
| Komatsu SmartLoader Logic | • |
| Adjustable idle shutdown | • |
| Auto-deceleration function | • |
| Fuel filter with water separator | • |
| Batteries 2 × 110 Ah / 2 × 12 V | • |

Chassis and tyres

| Heavy-duty axles | • |
|--|---|
| TPD-differential front and rear | • |
| Power train guard | • |
| Limited-slip differential (LSD) front and rear | 0 |
| Tyres 20.5 R25 L2, L3, L4, L5 | 0 |
| Tyres 23.5 R25 L3 | 0 |

Hydraulic system

| 3-spool main control valve including boom piping | • |
|--|---|
| PPC multi-function lever with electronic control for 3rd spool (EPC) | • |
| Automatic return-to-dig | • |
| Automatic boom kick-out | • |
| Biodegradable oil for hydraulic system | 0 |
| | |

Transmission and brakes

| Electronically controlled HST with 2-motor system | • |
|---|---|
| Speed control with fine adjustment in 1st speed range | • |
| Traction control system (K-TCS) | • |
| Fully hydraulic brake system | • |
| Combined brake/inching pedal | • |
| 20 km/h limited hydrostatic driveline | 0 |
| 25 km/h limited hydrostatic driveline | 0 |
| | |

Cabin

| Spacious double door driver's cab to DIN/ISO | • |
|---|---|
| ROPS/FOPS frame according to SAE | • |
| Heated, high back air suspension seat with lumbar support, console mounted height adjustable arm rests | • |
| Retractable seat belt | • |
| Automatic climate control system | • |
| Multi-function video compatible colour monitor with Equipment Management and Monitoring System (EMMS) and efficiency guidance | • |
| DAB+ Radio with Bluetooth®, USB, AUX and hands-free kit | • |
| Hot and cool box | • |
| Heated rear window | • |
| Rear window wiper | • |
| Adjustable steering column | • |
| 2 × 12 V power supply | • |
| Komatsu short lever steering (K-SLS) | 0 |
| 3-point seat belt | 0 |
| Sun roller blind | 0 |

Lighting system

| 2 halogen main headlights | • |
|----------------------------------|---|
| 2 spotlights at front and rear | • |
| Reversing light | • |
| Additional lights front and rear | 0 |
| LED working lights | 0 |
| Xenon working lights | 0 |

Service and maintenance

| Hydrostat-driven radiator fan with automatic reversing function | • |
|---|---|
| Wide core radiator | • |
| Komtrax – Komatsu Wireless Monitoring System (4G) | • |
| Komatsu Care – a maintenance program for Komatsu customers | • |
| Tool-set | • |
| Automatic central lubrication | • |
| Filling tool for central lubrication system | 0 |
| Turbo II air pre-cleaner, cyclone type | 0 |

Safety equipment

| Emergency steering system | • |
|---|---|
| Vandalism protection | • |
| Back-up alarm | • |
| Battery main switch | • |
| Handrails on left/right | • |
| Rear-view camera system | • |
| Front screen protective grid | 0 |
| Fire extinguisher | 0 |
| Beacon light | 0 |
| Roof rail | 0 |
| Rear view mirror, heated and remote control | 0 |
| Optical back-up alarm (strobe light) | 0 |

Attachments

| Hydraulic quick-coupler | 0 |
|--|---|
| High efficiency buckets with flat or raised bottom | 0 |
| High-dump buckets | 0 |
| Light material buckets | 0 |
| Waste handling buckets | 0 |
| Fork carrier and tines | 0 |
| Log grapple | 0 |

Other equipment

| PZ-Linkage: Z-bar boom with parallel movement | • |
|--|---|
| Counterweight | • |
| Electronically controlled load stabilizer (ECSS) | • |
| Aggregate handling linkage | 0 |
| High-lift equipment incl. additional side counterweights (A25) | 0 |
| Additional side counterweights (A15) | 0 |
| Special custom colour | 0 |
| Salt & Chemical specification | 0 |
| Waste-handler specification | 0 |
| Agriculture specification | 0 |
| Cold area kit (engine and cab pre-heating) | 0 |

Further equipment on request

• standard equipment

O optional equipment



A wide range of buckets and attachments is available. Your Komatsu distributor is ready to assist you with the selection of suitable options.

This specification sheet may contain attachments and optional equipment that are not available in your area. Please consult your local Komatsu distributor for those items you may require.

Materials and specifications are subject to change without notice.

KOMATSU Your Komatsu partner: komatsu.eu **(1)** (10) (10) (10)